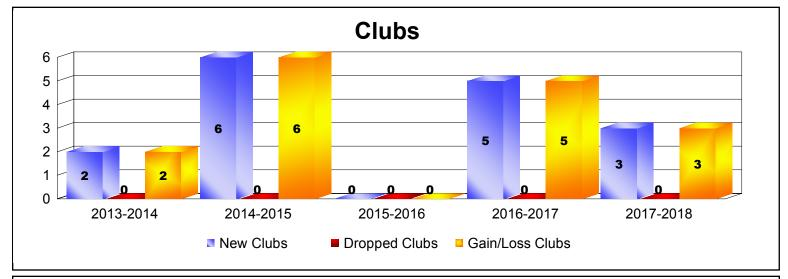
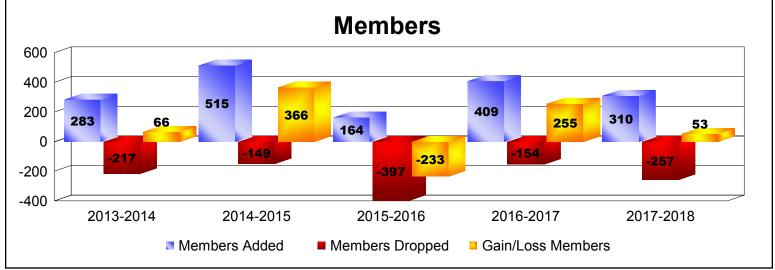
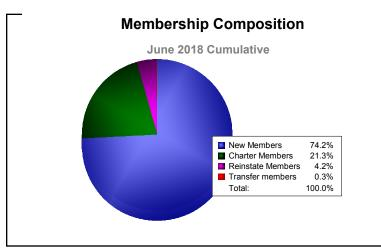
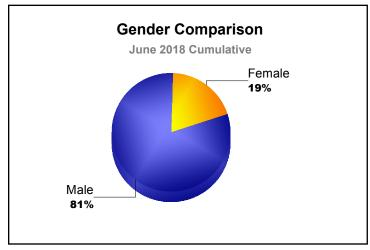
District 316 B As of June 2018 Cumulative

Year	New Clubs	Dropped Clubs	Gain/ Loss Clubs	New Members	Charter Members	Reinstate Members	Transfer Members	Total Member Added	Total Members Dropped	Gain/ Loss Members
2013-2014	2	0	2	207	58	16	2	283	-217	66
2014-2015	6	0	6	321	174	16	4	515	-149	366
2015-2016	0	0	0	159	0	3	2	164	-397	-233
2016-2017	5	0	5	293	111	5	0	409	-154	255
2017-2018	3	0	3	230	66	13	1	310	-257	53
Average	3	0	3	242	82	11	2	336	-235	101









MBR0065 Page 1 of 1 8/27/2018 9:26:08AM